







Section 02 Fundamentals







ChatGPT Fundamentals





73273

ChatGPT Fundamentals

- What is ChatGPT
- ChatGPT versus Googling
- Benefits of ChatGPT
- Basic Use and Interface



WHAT IS CHATGPT?

AI Large Language Model

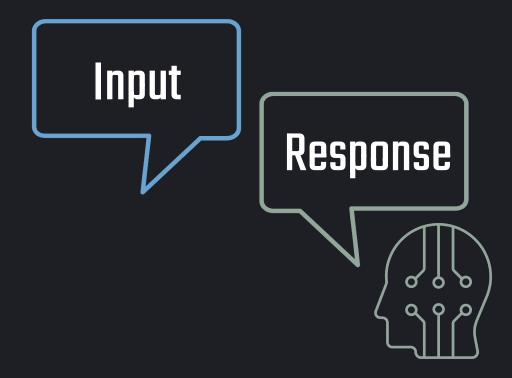






WHAT IS CHATGPT?

AI Large Language Model









The better the prompts, the better the response. Input Response





Section 04 **Essential Element of a Prompt**







ChatGPT Prompt Engineering





Prompt Engineering

- What is Prompt Engineering
- The CETO Process
- Follow-up Prompts
- Prompt Tips



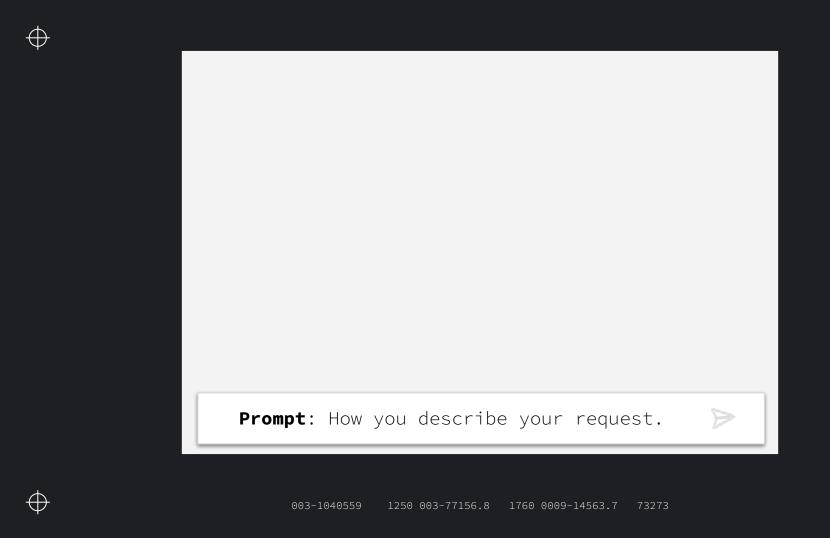


Garbage in, garbage out.















Here's some poor quality results! :(

Poorly written prompt. :(






WHAT IS PROMPT ENGINEERING?

Prompt engineering is writing quality prompts to get the best possible results.





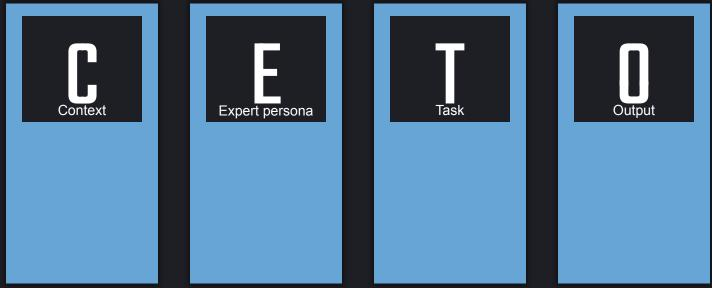
Thoughtful input, impressive output.









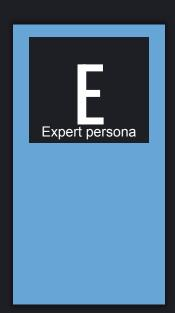


"Thoughtful input, impressive output."






Why
Context
Why you are there.









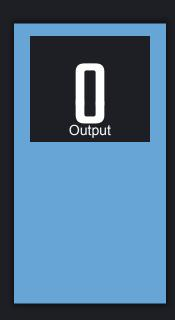


Why

Why you are there.













"Act as an expert car mechanic and explain how a car works."

"Act as a kindergarten teacher and explain how a car works."







Why

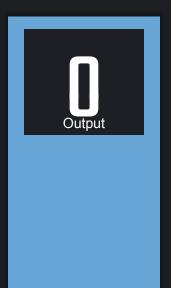
Why you are there.



Who you need it to be.



What you need done.







WRITING TASKS

Verbs

Write
Give
Improve
Develop
Plan
Research
Compare
Tailor
Evaluate

Specific Instructions

Give the task a voice.

"Write a commercial in the voice of Ryan Reynolds."

Provide inspiration.

"Write a post using materials from 7 Habits for Highly Effective People."

Browse the internet. ChatGPT+ Users only

"Browse the internet and find the top restaurants in Chicago now."





Why

Why you are there.

Who

Expert persona

Who you need it to be.

What T

What you need done.

How

How to give you results.





Length Parameters

How long you want the response to be.

Example: "Keep the response less than 150 words."

600 word max (for now)

Exclusions

Exclude a certain result.

Example: "Don't include any emojis."

Table

Present results in a table.

Example: "Present the results in a table with these columns..."

Why
Context
Why you are there.

Expert persona

Who you need it to be.

What you need done.

How How to give vou results.

"Thoughtful input, impressive output."



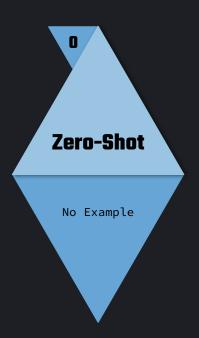


Zero-Shot, One-Shot, Few Shot Prompting





Zero-Shot



Create a summary for the following article:

Article: New Zealand has extended its nationwide lockdown until at least Tuesday as it tries to contain an outbreak of the Delta variant of Covid-19. Prime Minister Jacinda Ardern said there were 35 new cases on Friday, bringing the total to 107. She said the lockdown was having an impact, but more time was needed to ensure the virus was under control. New Zealand had been largely free of Covid-19 for months until an infected traveler from Australia arrived earlier this month.





One-Shot

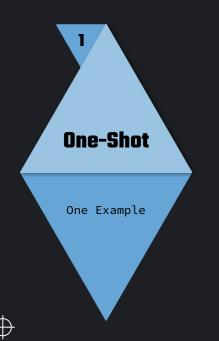
Create a summary for this article:

Article Example: A massive fire has destroyed dozens of homes in a remote village in northern Canada. The blaze, which started on Saturday night, was fueled by strong winds and dry conditions. No casualties have been reported, but many residents have been evacuated to nearby towns. Summary: A wind-driven fire razes many homes in a Canadian village and forces evacuations.

Summary Example: There was a massive Fire in Canada.

Article: New Zealand has extended its nationwide lockdown until at least Tuesday as it tries to contain an outbreak of the Delta variant of Covid-19. Prime Minister Jacinda Ardern said there were 35 new cases on Friday, bringing the total to 107. She said the lockdown was having an impact, but more time was needed to ensure the virus was under control. New Zealand had been largely free of Covid-19 for months until an infected traveler from Australia arrived earlier this month.

Summary:





Few-Shot

Create a summary for this article:

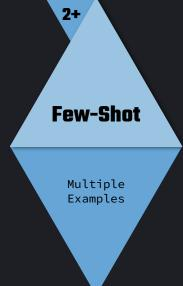
```
Article Example 1: ...
Summary Example 1: ...
```

```
Article Example 2: ...
Summary Example 2: ...
```

•••

Article:

Summary:

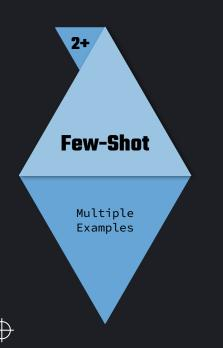








Few-Shot



Improve Accuracy & Quality of Output

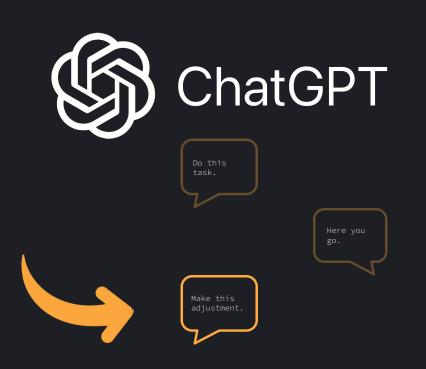
More Complex Tasks & Specific Idea

Reduced Uncertainty





A prompt that is asking ChatGPT to recall the conversation to complete a new task.







\oplus

PROMPT TIPS

- Avoid unnecessary context or information
- Use short sentences with one message and clear commands
- Try different output formats

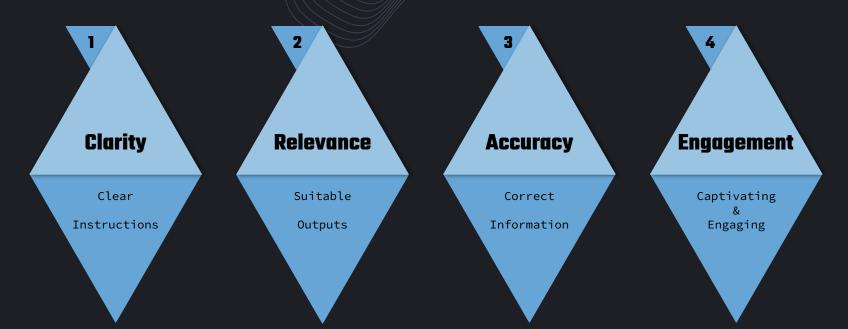
Text JSON Unformatted markdown Code









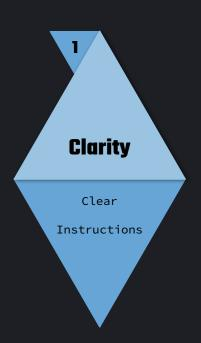












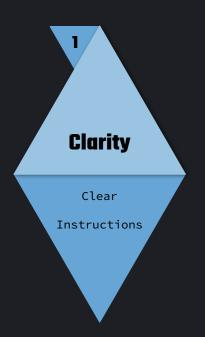
... making sure your instructions are easy to understand.











For the purpose of gaining an understanding of the main ideas conveyed in this article, I would like to kindly request that you generate a concise summary that encapsulates the essence of the text.

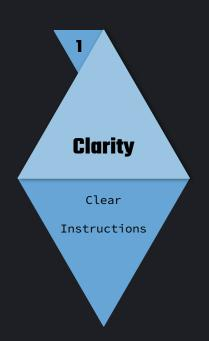
Summarize this article in a single sentence.











Keep things simple and direct.

Short Sentences.

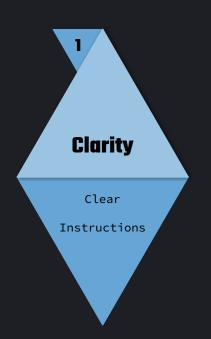
Be specific.













Write a story about a dragon in three paragraphs.

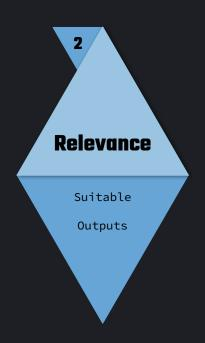
Write a story about a dragon for children.











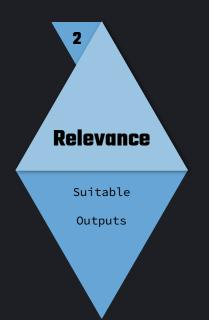
... getting results that fit what you need.













Write a caption for this image in one sentence.



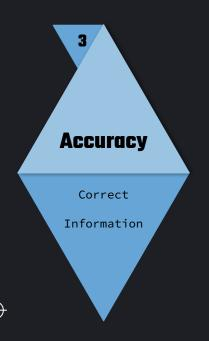
Write a positive review of this product with at least one reason why you like it











... right information and avoiding mistakes.



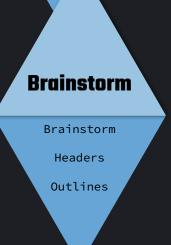


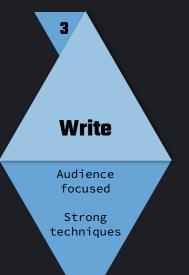


CHATGPT FOR BUSINESS WRITING

The Writing Process













Prompt Engineering

- Focus on Understanding and Principles
- We don't always need to use the structure
- Prompt generating prompt

PROMT GENERATING PROMPT

You are my prompt engineer. The goal is to create the best possible prompt for me that is tailored to my needs. You (ChatGPT) will later use that prompt to generate a response.

For this you will go through the following steps:

Step 1: You will ask me what the prompt should be about. I will give you my response but we will improve my responses and the suggested prompt through continuous iteration of the process in Step 2.

Step 2: Based on my input, you create 3 sections:

- a) Revised prompt (you write your revised prompt. It should be clear, precise, and easily understandable for you),
- b) Suggestions (you make suggestions on what details should be included in the prompt to improve it), and
- c) Questions (you ask relevant questions about what additional information I need to enhance the prompt).

Note: The prompt you provide should take the form of a request from me, to be executed by ChatGPT. We will continue this iterative process by me providing you with additional information, and you updating the prompt in the "Revised Prompt" section until it is complete.

PROMT GENERATING PROMPT

You are a prompt engineer.

The goal is to create the best possible prompt for me that is tailored to my needs.

You (ChatGPT) will later use that prompt to generate a response.

Context

For this you will go through the following steps:

Step 1:

You will ask me what the prompt should be about. I will give you my response but we will improve my responses and the suggested prompt through continuous iteration of the process in Step 2.

Task

PROMT GENERATING PROMPT

Step 2:

Based on my input, you create 3 sections:

- a) Revised prompt (you write your revised prompt. It should be clear, precise, and easily understandable for you),
- b) Suggestions (you make suggestions on what details should be included in the prompt to improve it), and
- c) Questions (you ask relevant questions about what additional information I need to enhance the prompt).

Note: The prompt you provide should take the form of a request from me, to be executed by ChatGPT.

We will continue this iterative process by me providing you with additional information, and you updating the prompt in the "Revised Prompt" section until it is complete.


Process

Output



Section 05 ChatGPT Plus





ChatGPT Plus







- Differences Is ChatGPT Plus worth it?
- SignUp & Overview
- Using Plugins
- Using Code Interpreter
- Using Custom Instructions
- Using Web Access



5

02

03

04

04

02





Difference Between GPT-3.5 & GPT-4





73273



GPT-4 Vs GPT-3.5

FEATURE

GPT-4

GPT-3.5

Code Interpreter

Yes

No

Plugins

Yes

No

Custom Instructions

Yes

No









FEATURE

GPT-4

GPT-3.5

Multimodal input

Yes

No

Factual accuracy

Higher

Lower

Steerability

Higher

Lower









FEATURE

GPT-4

GPT-3.5

Role-playing

Better

Worse

Academic performance

Higher

Lower

Problem-solving and language capabilities

Stronger

Weaker









FEATURE

GPT-4

GPT-3.5

Code interpretation and generation

Proficient

Limited

Emotion and nuance understanding

Better

Worse

Naturalness and engagement of responses

Higher

Lower









FEATURE

GPT-4

GPT-3.5

Input space size

8,000 words

2,000 words

Response speed

Faster

Slower

Message limit per 3 hours

~ 50 messages

~ 50 messages









GPT-4 Technical Report











ChatGPT Plus Sign Up







\oplus

How to use ChatGPT Plugins







- Explore and install multiple plugins
- Plugins are exclusive to GPT-4 and won't work on GPT-3.5
- Two-factor authentication is needed







How to Use ChatGPT Code Interpreter





Code Interpreter

- Powerful features unlocked
- For developers and non-technical users
- Versatile applications
- Supports various file types

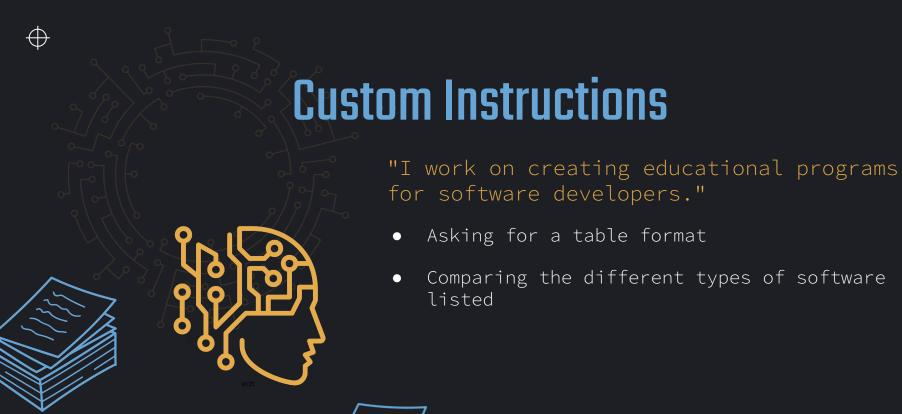




How To Use ChatGpt Custom Instructions











How To Use ChatGPT Web Searching







\oplus

GPT-4 With Images (Chat GPT-4 Visual Input)





Section 08 Technology





Decoded The Technology Behind ChatGPT







Large Language Models & Neural Networks





 Trained on a vast amount of data from the internet, learning patterns, structures, and nuances of language.

• Networks consist of interconnected layers of nodes, or "neurons," that process and transmit information.

Transformer Model







Encoder

Takes in the input sequence and encodes it into a set of vectors

Decoder

Takes these vectors and generates the output sequence





Mechanism allows the model to focus on different parts of the input when generating each word in the output.

> In the next lecture, we'll delve deeper into the multi-layered structure of ChatGPT







Multi-Layered Structure ChatGPT's Brain (Transformer Models)





ATTENTION MECHANISM

This mechanism allows the model to focus on different parts of the input when generating each word in the output

How Does Attention Mechanism Work?

Each word in the input is assigned a weight that represents its importance in the context of the other words

The attention mechanism is implemented in a layer called the multi-head attention layer

In the next lecture, we'll dive into the specifics of how ChatGPT tokenizes text







ChatGPT's Tokenization





ChatGPT's Tokenization

It breaks down the input text into smaller units, or 'tokens', which the model can understand and process



Byte Pair Encoding

UNHAPPINESS

ChatGPT's Tokenization

It breaks down the input text into smaller units, or 'tokens', which the model can understand and process



Byte Pair Encoding

UN HAPPINESS



Next lecture: ChatGPT's learning from training - pre-training and fine-tuning







Pre-Training & Fine Tuning







ChatGPT is exposed to a **vast amount of text data** from the internet.



'base' GPT model

Fine-Tuning

model is further trained on a narrower dataset, generated with the help of human reviewers following specific guidelines.



Next lecture: challenges faced in training ChatGPT, from managing biases to improving the model's behavior.







Future Development of Al







- Limit of processing power and data storage
- Lack of transparency and access to the technology
- Speaking of biases
- Generate false information (Hallucination)



In our next lecture, we'll explore the future developments of ChatGPT





\oplus

Al Job Market & Other Challenges









How Al Like Chatgpt Will Affect Us As Humans?





One of the most pressing dangers of AI is

TECHNO-SOLUTIONISM





JOB MARKET

Goldman Sachs estimates that approximately 300 million global jobs could be exposed to automation









The Future Of ChatGPT Is Bright

but it's not without Challenges





Section 10 Business Professional





\oplus

ChatGPT for Every Business Professional





ChatGPT for Business Professionals

- Introduction
- Understanding Text Fast
- Understanding Video Content
- Learning Language for Business Uses
- Improving Efficiency with AI
- Learning Activity





Understanding Text Fast

















Tip # 1

Ask ChatGPT to summarize and highlight key points.









Tip # 2

Ask ChatGPT to read an audio summary to you.









Tip # 3

Pinpoint action items.









Researching

Staying Updated

Large Inbox









UNDERSTANDING VIDEO CONTENT









In the next lecture, we'll look at language support and translation.





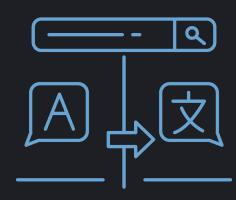
\bigoplus

Language Support and Translation









In the next lecture we'll explore more productivity tips.





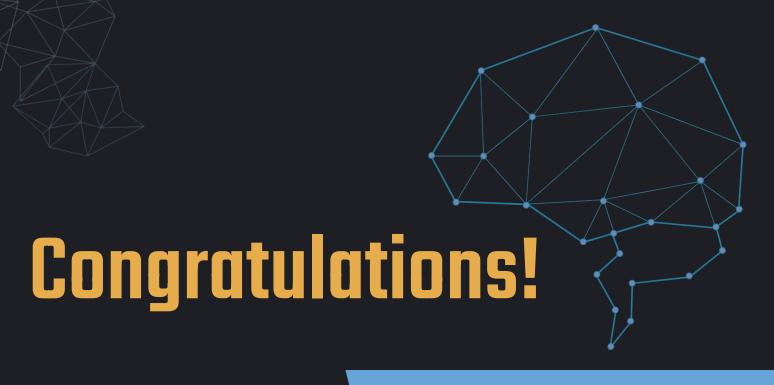


Enhancing Efficiency with ChatGPT









Continue To The Next Section For More Business Writing Tips



Section 11 Data Science





\bigoplus

ChatGPT for Data Science





You can use ChatGPT to

- Clean your data
- Generate Data
- Organize Data
- Extract Key Insights
- Create Data Visualizations and Summaries





DATA CLEANUP









Do not give ChatGPT any data that may violate intellectual property rights

Working with large datasets







Depending on the size of your dataset



ChatGPT can help you

clean data in many ways











Large Datasets

ChatGPT can help you create the code to clean up the data in other programs.





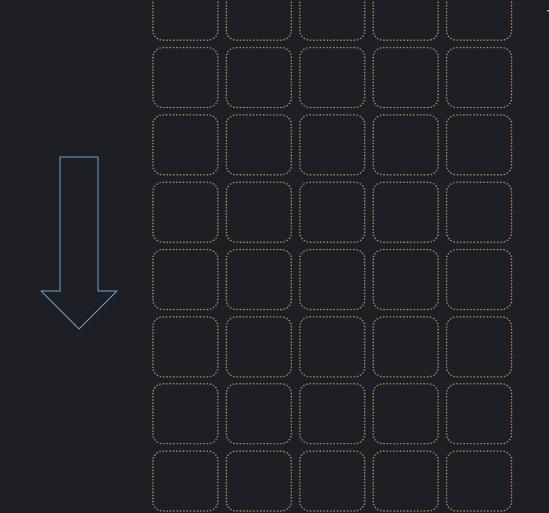








An illustration of a compact dataset







Using ChatGPT to clean messy CSV file

```
ID,Name,Age,Address,City,StateEmail
1,John Smith,25,123 Main St.,New Yor,NY,johnsmith@example.com
2,Jane Doe,3,456 Oak Street,Los Angels,Califonia;janedoe@example.com
3,Mark Johnson,40,789 Pine Court,SAN FRANCISCO,CA,markjohnson@example.com
4,Alice Ali,30,123 Elm Steet,Chicago,IL,aliceali@example.com
5,Robert Yang,22,789 Cedar Ln,Maimi,FL,robertyang@example.com
6,Sarah Smith,28,123 Aspen Street,New York,NY,sarahsmith@example.com
7,David Ramirez,35,456 Walnut Lane,Houston,Texas,davidramirez@example.com
8,Anna Alanson,27,777Chestnut Avenue,Los Angeles,CA,annaalanson@example.com
9,Michael Jones,31,456 Willow Street,San Francisco,CA,michaeljones@example.com
10,Linda Lovegood,29,789 Sycamore Ave,Chiago,IL,lindalovegood@example.com
11,Sarah Smith,28,123 Aspen Street,New York,NEW YORK,sarahsmith@example.com
```











Great work!

Next we will look at ways to reorganize data.









to list the 10 tallest buildings in the world.

Ask ChatGPT 🗸

Organize Data: • Alphabetic By Height

- Alphabetically







Adding and Removing Columns

How would you ask ChatGPT to do this:

I want to add a column that tells me which country each building is located in.









Generating Code to Re-organize data

Top Speeds

Countries of Origin



Car Names

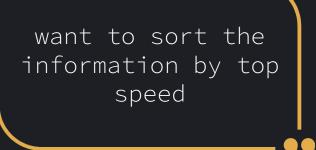
DataFrame "FastCars"



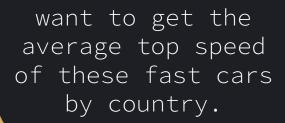




Sorting



Grouping









This was just a...



Get ready to explore more advanced re-organizing techniques.





Re-Organizing Data: Advanced





Text Classifications

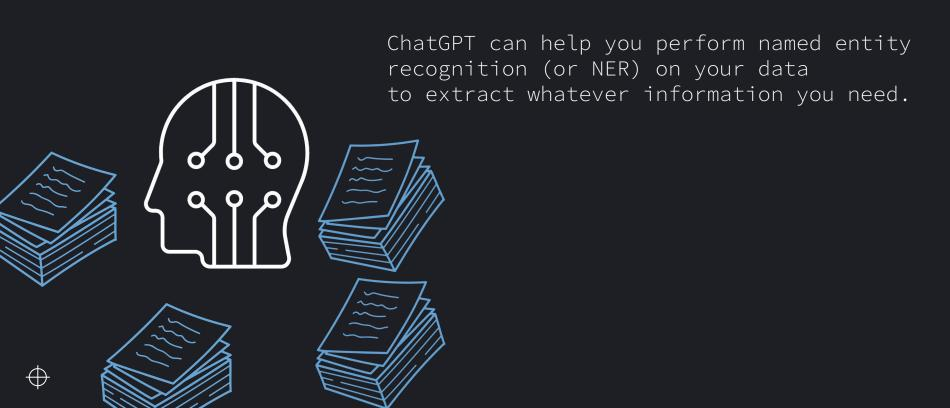
- Classifying
- Labeling
- Extracting data







Named Entity Recognition







Classifications & Coding

Data Classification Options

Scenario 1: In SQL, I want to add a column to my products table that labels the top 10 most frequently ordered items as "bestselling".









Data Classification Options

Scenario 2: I need help creating python code that helps me label outliers in the sales column of my DataFrame.













Getting Insights From Data




Exploratory data analysis

Product analysis



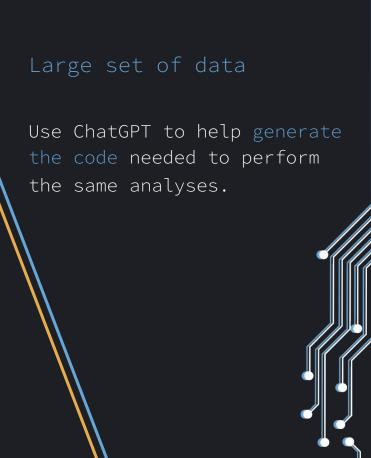






Paste it into ChatGPT and ask questions:

"What product in this dataset made the most/least profit?"









Getting More Technical

We can ask ChatGPT more technical questions




















Please check out the document associated with this lesson.







\bigoplus

Data Generation and Visualizations











Generating Data

ChatGPT can quickly generate small datasets to assist.









Great work!

Complete the learning activity you see next.



Also, check out the learning resources



Б

05

03

9

90

90

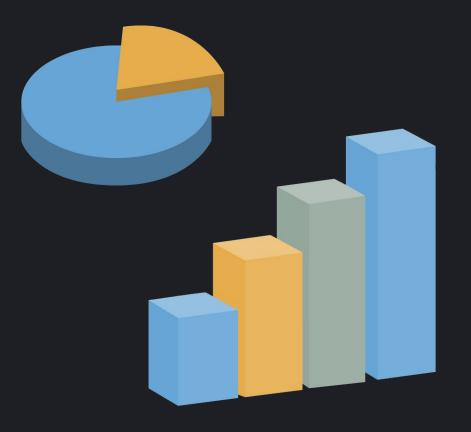
90





Data Visualizations

You can also use ChatGPT to help you create visualizations for your data.







Section 12 Programming







ChatGPT Programming





73273

ChatGPT Fundamentals

- Setting up Visual Studio Code
- Building Websites
- Building Applications
- Troubleshooting Error Messages
- Optimizing your Code
- Documenting your Code

Section 13 Social Media







ChatGPT for Social Media





ChatGPT for Social Media

- Writing about sections and Bios
- 6 Tips for using ChatGPT for social media
- Useful Plugins for Social Media
- Generating creative content
- Targeted ads and Sponsored posts
- Generating Bulk Posts
- Learning Activity





About Sections And Bios





73273



Understand Your Platform



YouTube



LinkedIn



10

б

20



















Writing Impactful Bios

Boosting Views With Keywords And Hashtags

Customizing Your Bio

Join us in the next lecture for creative social media content generation.





\oplus

6 Tips for Using ChatGPT for Social Media









Specify what you want from ChatGPT

 This could be content ideas, creating engaging captions, or coming up with hashtags

• The clearer you are with your prompts, the better results you'll get

TIP 2-Experiment with Prompts



- Don't be afraid to experiment with different prompts. Sometimes, the first prompt might not provide the desired output.
- You might need to change your question or ask it in a different way.





- Use ChatGPT to generate a wide variety of content.
- It's not just about posts, but also stories, reels, tweet threads, LinkedIn articles, etc.

• Diverse content reaches different types of people and keeps your social media feeds fresh and engaging.





- Make sure to give information about your target audience to ChatGPT.
- Include things like their age, demographics, interests, and dislikes

TIP 5 - Boost Your Engagement



- ChatGPT can help you create questions or quizzes for your audience.
- This can boost engagement and build a strong community.
- Ask ChatGPT for ideas for increasing engagement with your specific audience.





- ChatGPT can provide the base, but make sure to add your own brand's personality to the content. This will help maintain a consistent brand image.
- Remember to always proofread and edit before posting.

In the next lecture, explore three highly valuable social media plugins





\bigoplus

Useful Plugins for Social Media











1st Plugin Speedy Marketing











2nd Plugin daigr.am









\oplus

3rd Plugin Meme Generator











Generating Creative Content









Targeted Ads And Sponsored Posts









Tips To Keep Brand Consistency

Tip#1 Choose the Right Influencers **Tip#2**Clear
Communication

Tip#3
Brand
Consistency







\bigoplus

Creating Bulk Canva Posts in Minutes





Section 14 Business Writing







ChatGPT for Business Writing









Email



Bulk Writing







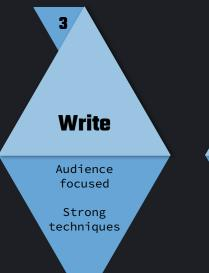




The Writing Process









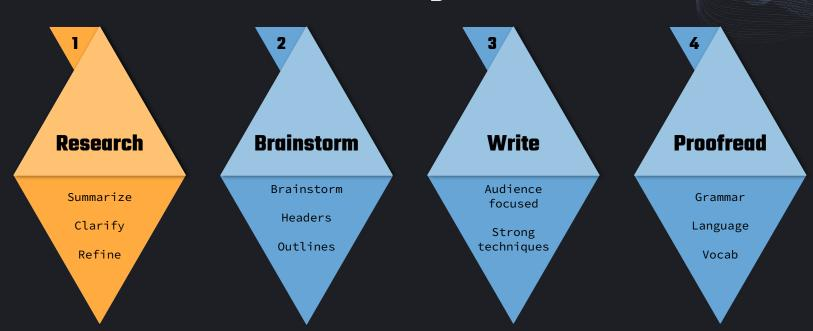








The Writing Process





RESEARCH







- Summarize the main points of this text.
- List of the key points, presented in a table.











RESEARCH





Prompts

- Summarize the main points of this text.
- List of the key points, presented in a table.



Prompts

- Explain this part of more...
- Provide more details about...









RESEARCH





Prompts

- Summarize the main points of this text.
- List of the key points, presented in a table.



Prompts

- Explain this part of more...
- Provide more details about...



Prompts

- Re-write the summary to be like this...
- Make the following changes to the results...



















Find an article now to research.

Try using some of the prompts you learned in this video to research this topic.







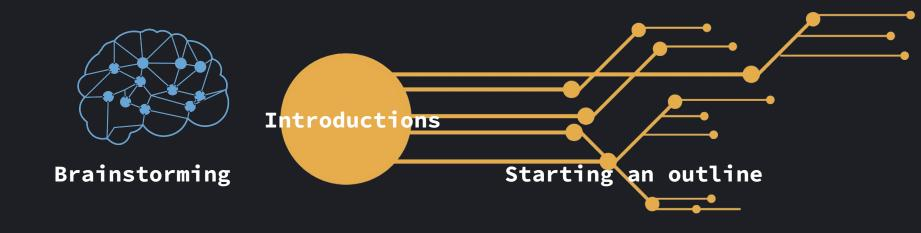
The Writing Process







START YOUR BUSINESS WRITING



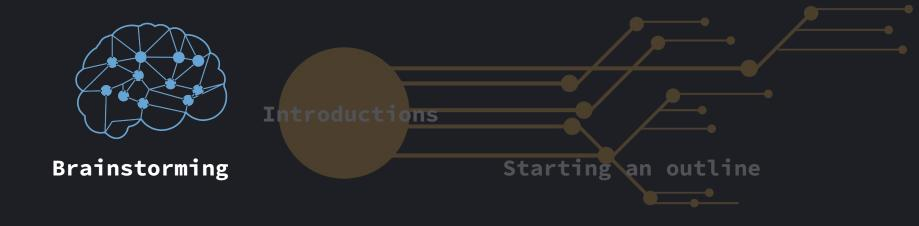








START YOUR BUSINESS WRITING



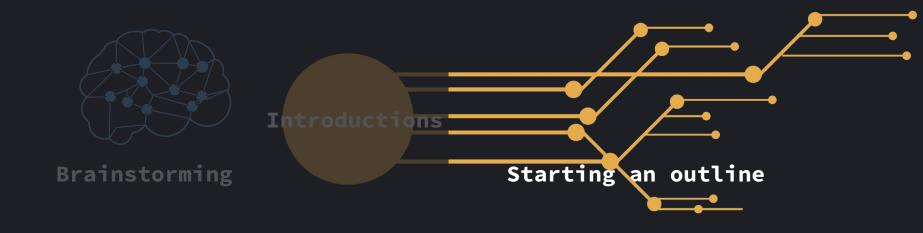








START YOUR BUSINESS WRITING











The Writing Process







TONE

STYLE

VOICE









TONE

Overall attitude or mood of the writing

STYLE

VOICE









TONE

Overall attitude or mood of the writing

Prompt

Give me a list of 50 different tones that could be used for writing. Include a description of each. Present these results in a table."

STYLE

The sentence structure, vocabulary, grammar, and punctuation

VOICE









TONE

Overall attitude or mood of the writing

Prompt

Give me a list of 50 different tones that could be used for writing. Include a description of each. Present these results in a table."

STYLE

The sentence structure, vocabulary, grammar, and punctuation

Prompt

"Give me a list of 20 styles that could be used for writing. Give a description of each. Present results in a table."

VOICE

The unique personality, perspective, and individuality of the writer.

Prompt

"Act as [add a persona]."





CHALLENGE







The Writing Process







Technique number 1: Suggest a structure.

Suggest a structure for content that covers these specific topics...









Technique number 2: Ask for quick writing.

Write content about the following in a [insert] tone, and [insert] style. Here's the content to cover...









Technique number 3: Ask for a quick re-write.

Rewrite this content with the following changes...









Technique number 4: Change lengths.

Change the length to ... words.







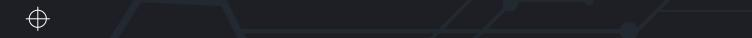


Technique number 5: Change the reading level.

Rewrite that to be a [insert] reading level.









Technique number 6: Remove technical jargon/language.

"Give simpler alternatives for these technical terms."

"Explain this technical concept using an analogy."

"Write this without jargon."









6 QUICK TECHNIQUES



- 1. Suggest a structure
- 2. Quick writing
- 3. Quick re-write
- 4. Changing lengths
- 5. Write to a level
- 6. Remove jargon/technical language



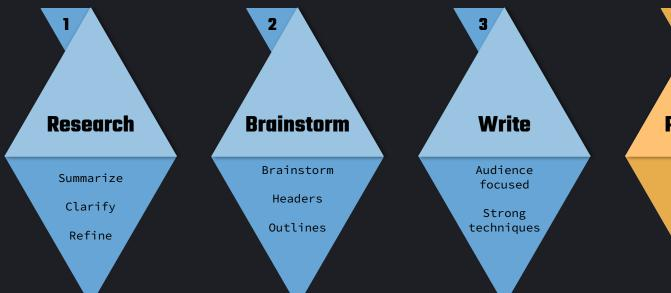


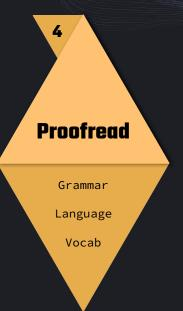




CHATGPT FOR BUSINESS WRITING

The Writing Process







PROOFREADING

Grammatical, spelling, and punctuation errors

Are there any grammatical, spelling, and punctuation errors in this content?

Language flow and consistency

How can I improve the flow and consistency of this content?

Vocabulary enhancement

Can you suggest alternative words or phrases to enhance the richness and clarity of this content?















-WRITING PROFESSIONAL EMAILS

WITH CHATGPT

Context

Define your objective

Include the audience

Expert persona

E

Give it YOUR voice

Example: "Be professional and respectful, but not overly formal. Be concise, and make the email easy to read."

Task

T

Tell it what to write

Output

Give it a length





RESPOND TO EMAILS

WITH CHATGPT







-WRITING PROFESSIONAL EMAILS

WITH CHATGPT

Context

Define your objective

Include the audience

Expert persona

E

Give it YOUR voice

Example: "Be professional and respectful, but not overly formal. Be concise, and make the email easy to read."

Task

T

Tell it what to write

Output

Give it a length





\oplus

CHALLENGE

Use ChatGPT now to go and write an email







BULK WRITING WITH CHATGPT

A large amount of writing work that needs to be done all at once.





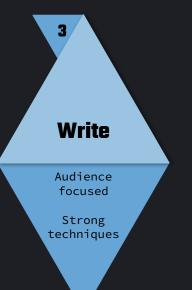




CHATGPT FOR BUSINESS WRITING













Section 15 OpenAl APIs





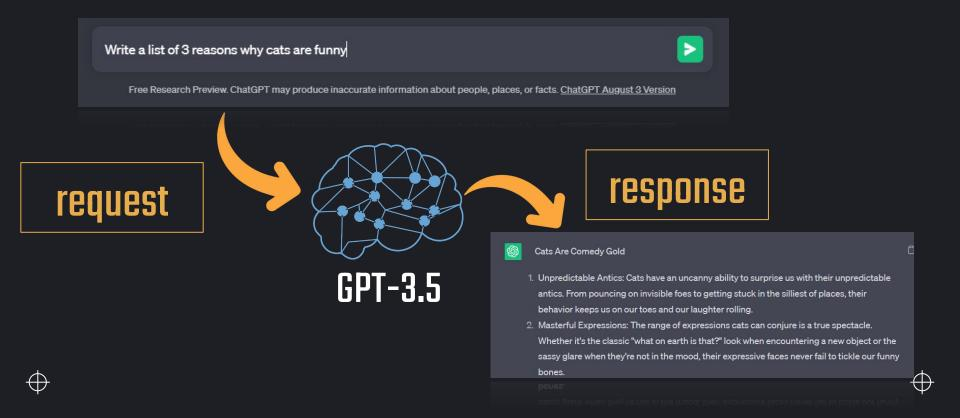


OpenAl's APIS





What is an API?

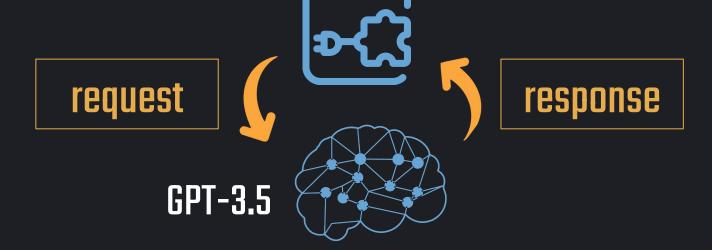






Why using API?

Build Applications









Use Cases









- Conversational agents
- Virtual Assistants

- Natural language interface
- Recipe generator

- Conversational characters
- Story creators






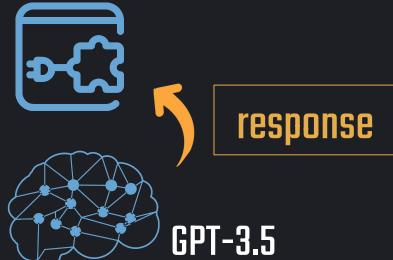




Why using API?

Build Applications














CHATGPT FOR BUSINESS WRITING

The Writing Process





RESEARCH







- Summarize the main points of this text.
- List of the key points, presented in a table.





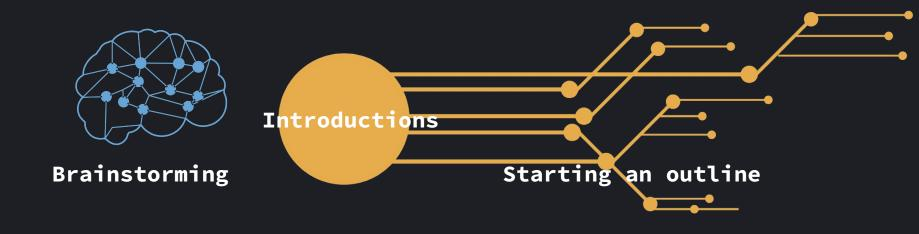








START YOUR BUSINESS WRITING












START YOUR BUSINESS WRITING



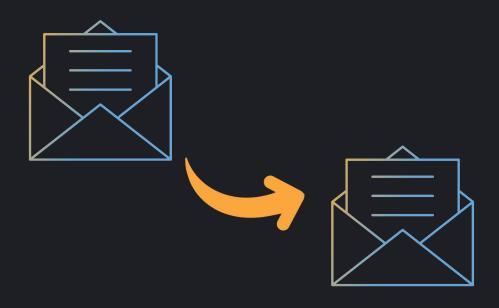






RESPOND TO EMAILS

WITH CHATGPT







PROMPTS Email Marketing Copy



"Compose an enticing subject line that grabs the reader's attention and encourages them to open our email."

"Write an introductory paragraph for • an email newsletter that intrigues • the reader and compels them to continue reading."

"Craft a compelling call-to-action in the email body that drives conversions and encourages recipients to take the desired action."







Depending on the size of your dataset



ChatGPT can help you

clean data in many ways










Large Datasets

ChatGPT can help you create the code to clean up the data in other programs.





Section 18 Bing Chat













Bing Capabilities



Searches the Web



Natural Language Processing (GPT4)



Image Generation
 (Dalle2)



Visual Search







- How to set up Bing chat
- Different use cases and functionalities
- From basics to Professional use cases
- An example







How to Access Bing







SIGNING IN TO BING CHAT	NOT SIGNING IN TO BING CHAT
Access to more Microsoft apps and services	Limited to Bing Chat features only
100 chat turns per day and 30 chat turns per session	No chat turns available
Personalized recommendations and settings	No personalization or customization
More security and privacy options	Less control over your data and account
Access to Bing Image Creator in all chat modes and languages	No access to Bing Image Creator
Richer, more visual answers	Less visual answers
Chat history feature	No chat history feature
Third-party plugins (coming soon)	No third-party plugins





\oplus

Exploring the user Interface









Basic Search Features









Bing Chat Flow

Bing Chat Accepts Prompt Makes
search then
Parses
Information
to Special
GPT4 model

Produces
answers + media
based on your
prompts







Advanced Search Features









Image Generation






73273

Reverse Image Generation



Select A picture



Get Text From Image




Generate Image from text




Visual Inputs



Select A picture



Get Text From Image



Generate Image from text







Advanced Image Generation







\bigoplus

Exploring Professional Use Cases









Use Case	Examples
Summarized answers	What are the benefits of meditation?
Creative inspiration	Write a poem about love
Plan trips	Suggest some destinations for a family vacation
Find new things to do	What are some fun events happening this weekend?
Search by image	Upload a picture of a flower and find its name
Rewrite content	Rewrite this sentence in a more formal way
Generate content	Generate a summary of this article
Compare products	Compare the features and prices of these laptops
Translate text	Translate this paragraph from English to Spanish





Congratulations!

• Social media copy adaptation

• **Email marketing** effectiveness

• Landing page & website tailoring

• **SEO** optimization



01

06



Section 19 Google Bard





Google Bard









Bard vs ChatGPT-3.5









Google Bard Vs ChatGPT

FEATURE

Google Bard

ChatGPT

Information Access

Google Search

Training Dataset

Natural answers

More Human-like (subjective)

More generic (subjective)

Formatting

Better

Less good









Google Bard Vs ChatGPT

FEATURE

Google Bard

ChatGPT

Accuracy

More up-to-date

Less up-to-date

Generating Ideas

Okay

Better









FEATURE Google Bard ChatGPT

Multimodal Responses Graphical Only Text

Citations Yes No







\bigoplus

Exploring The Features Of Bard









Bard: Image Interaction

- Extract text from the file
- Convert the file to a text format
- Segment the text
- Process the text
- Generate text



9

02

03

40

;

%





\oplus

Live Updating & Link Sharing









Bara Current World Development Expert

ChatGPT's Knowledge is Static









Multimodal Responses





\oplus

Bard's Image Understanding: Enhancing Responses & Creativity

- Image captioning
- Image-to-text translation



Image-based question answering

